

DEPARTMENT OF AGRICULTURE BUREAU OF ANIMAL INDUSTRY

ONE-TIME APPLICATION OF SPSIC FOR MEAT AND MEAT PRODUCTS

REGISTER

https://www.intercommerce.com.ph/registrationbai.asp

DA - Pet Animals Importation Importer Registration

To register, simply fill out the form below with the correct information. All fields are necessar in order to complete the registration process. Please indicate a unique user name and 8 alphanumeric password.

First Name:	TEST		
Last Name:	TEST		
	1201	_	
Citizenship:		•	
Passport Number:	TEST		
TIN:		$\overline{}$	
		'IN,	please indicate your Passpor
Philippine	Number instead.		
Address:			
Company:	TEST		
Street:	TEST		
City:	TEST		
Country:	Philippines ▼		
Postal/Zip	Cackoos		1
Code:	Deer	*	
Phone:	Dogs		
	Eagles		
Address Abroad:	Emus		
	Finches		
Street:	Flamingo		
City:	Fly Catchers		
Country:	Foxes		▼
Postal/Zip	Frozen Beef		
Code:	Frozen Chicken Frozen Duck		
Phone:	Frozen Duck Frozen Lamb		
	Frozen Pork		
	Frozen Pork Harn		
Email Address:	Frozen Turkey		
Password:	GameFowl		
Confirm	Gervils		
Password:	Gibbons		
	Goats	-	
Item to be	Corillac		
Imported:	Agoutins	٧	

Submit Clear

After registration, please coordinate with the Intercommerce Network System through the information below for the activation of your account.



helpdesk@intercommerce.com.ph



(02) 888-4674



0917-552-1188 / 0998-964-7909 / 0943-2337-437

To check the status of your application, go to https:/www.intercommerce.com.ph



Login

Log In

Login

Password

Register



Log in with your Username (email) and Password to access and check the status of your application.

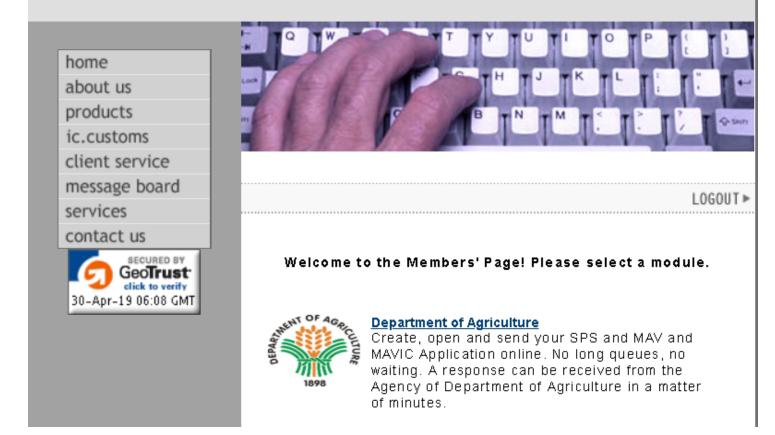
	_
000000	2222.
InterCommerce	
Trings Correction	
- Nevertures	
	E-section at the section at the sect
Japan Cerchanter	September 1990

WebCWS

The InterCommerce Web-based Customs Declaration System or WebCWS makes the Customs entry lodgment process - FAST and EASY!

Anytime, anywhere. Customs brokers who are always on the go, can now prepare import entry declarations in Internet cafes, in the office of





Click the Department of Agriculture link

WebCWS

Welcome to the WebCWS ver 1.4.23 Main menu. Please select from the options below.

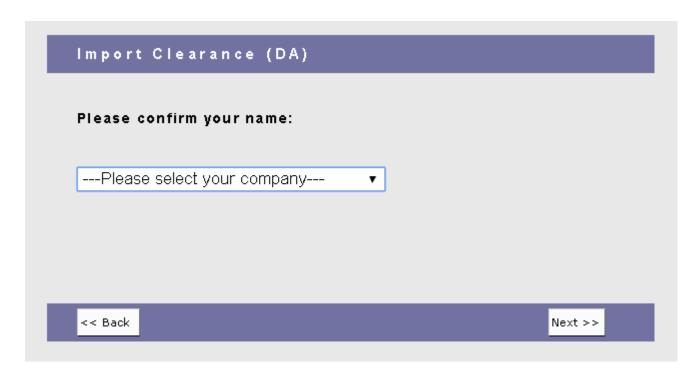


Please select an action:

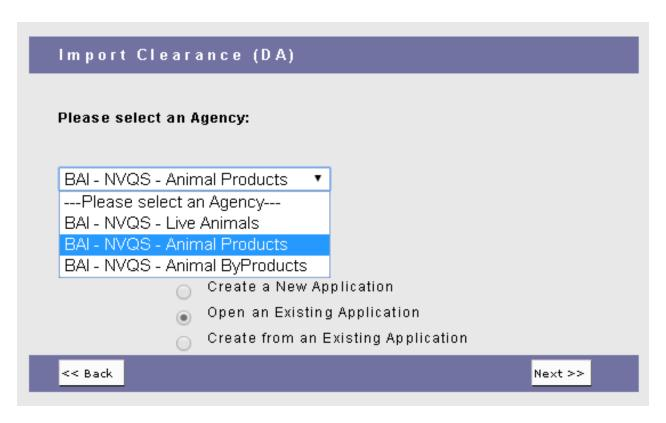
Select create/open SPS
Import Clearance for One
Time Importer, then
submit

- Create/Open SPS Import Clearance for One Time Importer
- Go Back to Main Menu

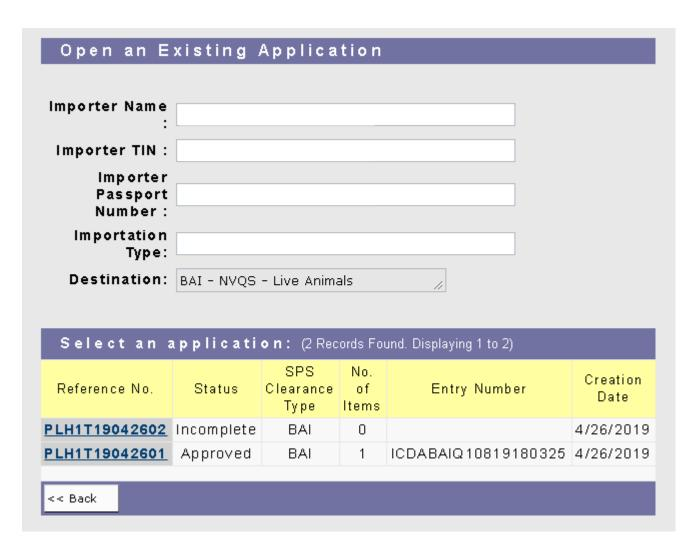
Submit



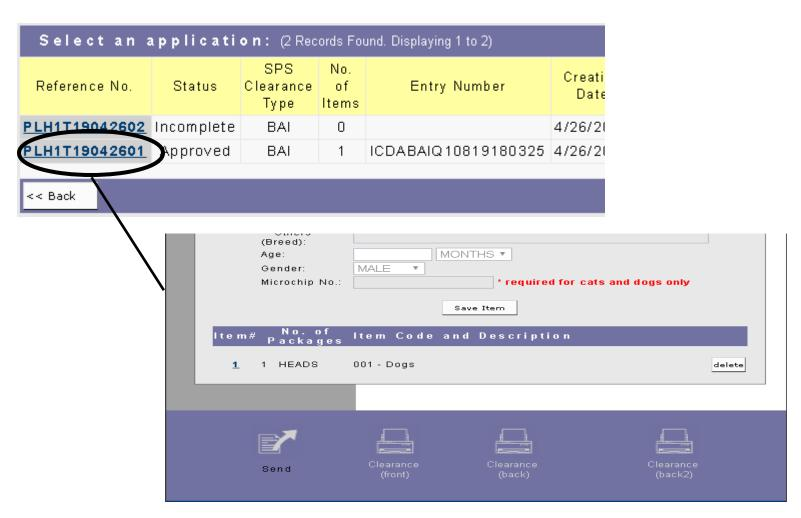
Select your company for the confirmation of your name, then click next



Select agency and open an existing Application, then click Next.



All Rejected, Created, Used and Approved Applications will appear on this page.



If approved, click the reference number and it will bring you to the 3-page SPS permit at the bottom of the page.



Click on the links to be directed to the permit forms. Print the permit, which you will present at the Quarantine station in the airport (Philippines). Please read the other requirements on the permit in order to import meat and meat products to the Philippines.

For further queries, feel free to contact us thru this email or you may call at 920-0816 (Monday to Friday, 8AM to 5PM).